


CONSTRUCTION RANGE **TELEHANDLERS**

R-Series

Europe





INTRODUCTION

PRECISION MEETS TOUGHNESS

DESIGNED TO DO MORE

Bobcat's R-Series Telehandlers provide a balanced combination of a dependable, robust machine for maximum uptime with precise controls, unrivalled comfort and smooth operation for tackling any job.





Highly stable equipment by nature Box-section frame design for high robustness

Compact stabilizers for high maneuverability P.7





CONTROL AT ANY HEIGHT With surgical precision thanks to the incredibly smooth transmission, our Boom Positioning System, an updated joystick, the inching function, and great visibility from the cab. P. 7



▶ INTUITIVE OPERATION With a familiar automotive-style layout, interactive display, automatic transmission and an automatic parking brake.




MAXIMUM UPTIME Protective shielding for all vital components. The robust frame and boom make Bobcat Telehandlers extra tough.

High ground clearance



INSPIRING CONFIDENCE The impressive stability of Bobcat Telehandlers is complemented by many practical safety features and ease of use. **P.7**





WORK WITHOUT STABILIZERS

With the superior stability and balance of our Telehandlers, most jobs do not require stabilizers. Enjoy the freedom of operation and stay in control with Bobcat's Boom Positioning System, active on tires and stabilizers.



► HANDLE WITH(OUT) CARE


Thanks to the Bobcat Telehandlers' butter-smooth automatic transmission and an improved, ultra-precise joystick, it's easy to move even awkward or unstable loads on the job site.

PERFORMANCE



REACH HIGH AND FAR

We designed the machine with a low center of gravity, long wheelbase, heavy counterweight, and optimum weight distribution – so you can reach high and far while handling heavy loads with ease in any position.



DIVIQUE BOOM POSITIONING SYSTEM

Significant lateral movement of the boom allows precise placement of a load at height. This reduces the need to reposition the machine. This Bobcat patented function is standard on all SLP models.

STEP INSIDE



▶ INTUITIVE OPERATION

Feel at home with intuitive automotive controls and layout. Horn and lights are controlled by left levers, while right levers trigger screen wipers. Jog-wheel and backlit buttons are responsive and feel familiar right from the start.



CENTRAL CONTROL PANEL



Carefully designed layout allows you to control functions with your left hand while your right hand is on the joystick.

5-INCH LCD DISPLAY



Highly readable interactive screen shows vital information in real-time. The rear The joystick's highly ergonomic handle was redesigned with operator feedback. view camera feed is automatically shown when reversing (optional).

▶ ALL-IN-ONE JOYSTICK



The most important controls are located at your fingertips at all times.



BUILT TO LAST

SHIELDED DESIGN

All vital components of your machine are located inside the highly rigid boom and frame. The frame itself features a robust box section. The machine's cylinders, hydraulic systems and electric harness stay well protected at all times.

ACCESS AND LAYOUT


Designed to achieve maximum uptime and make maintenance quick and simple. Most important components are directly accessible from the front. Service intervals are conveniently grouped together and all maintenance points are easy to locate and access.

3

MACHINE IQ

BOBCAT® Machine IQ Wireless Communications enhances the support for your Bobcat machine.

- Durable built-in monitoring electronics
- Data are available to our machine monitoring specialist
- Maintenance is optimized for your business
- Data-driven services maximize uptime





FUTURE-PROOF ENGINE

Bobcat D34 Stage V engine with low cost of ownership and ease of maintenance meets EU regulations for years to come.



SAFETY FIRST

Thanks to the R-Series' redesigned low-profile engine hood and dashboard, you enjoy excellent unobstructed visibility from the cab. Move around the job site confidently, stay safe, and avoid costly mistakes.

THERE'S NO TIME FOR DOWNTIME. STAND UP TO THE HARSHEST CONDITIONS. DAY AFTER DAY.



3-YEAR STANDARD WARRANTY

Bobcat Company develops every machine to the highest standards of quality and durability. That's why our standard warranty provides 36 months or 3000 operating hours (whichever occurs first) of coverage, extendable up to 5 years.



PROTECTION PLUS EXTENDED WARRANTY

Enjoy total peace of mind with a Protection Plus® extended warranty. Providing the same level of protection as the standard warranty, Protection Plus also reflects different customer needs and expectations by offering a choice of durations and annual operating hours. According to your needs, you can benefit from the coverage for up to 5 years or 6000 engine hours. And Protection Plus is transferrable – so it will likely increase your machine's resale value.



BOBCARE

A long-running machine starts with proper planned maintenance. Which also helps protect against repair costs and unplanned failures when you're counting on your machine to work.

Avoid risk by preventing major repairs and complete failures.
Accomplish more by reducing downtime and increasing your productivity and profitability.

MIDDLE RANGE AND HIGH LIFT HEIGHT

ADVANCED MACHINES

FOR DEMANDING JOB SITES Middle range features a boost in performance and reach, while keeping the compactness. For the most challenging work, High Lift Height machines provide outstanding reach and lifting capacities. While not compact, High Lift Height machines are still highly maneuverable.

Lift capacity: 3.5 to 4.1 t Lift height: 7 to 18 m



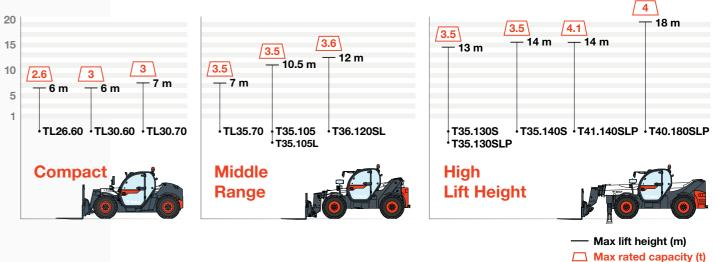
COMPACT RANGE

LIMITED ACCESS IS ACCESS ENOUGH

A big machine can mean big challenges. With the emphasis on maneuverability, Compact range machines thrive in constrained job sites.

<image>

Lift height (m)



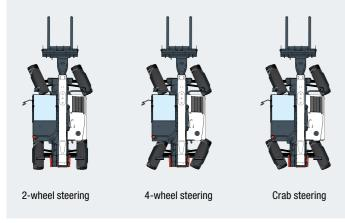
B4501932-EN (08-21)

CHOOSE YOUR ANIMAL



STANDARD EQUIPMENT & OPTIONS

	STD	OPT
CAB		
Air conditioning		•
Air suspension seat		•
Bluetooth radio with DAB function and microphone		•
Cab+ pack: phone holder, sun visor, fixed armrest, telescopic & tilting steering column, PVC document holder		•
Heating, demisting and ventilation	•	
Front, side and rear storages	•	
LCD 5" display with navigation jog shuttle	•	
Proportional all-in-one joystick (forward/reverse drive and turtle/rabbit speed)	•	
Protective grill for windshield		•
Rear view camera		•
ROPS/FOPS (level II) cab with tinted glass	•	
Seat with mechanical suspension	•	
Sun visor		•
Tilting steering column	•	
USB plugs (mobile charging)	•	
TIRES & TRAVEL		
24 inch general purpose tires		•
Heavy duty tires (various types)		•
Hand throttle and flex drive		•
Heavy Duty axles	•	
3 steering modes (2WS/4WS/CRAB) with semi-automatic wheel realignment (manual mode still available)	•	
Automatic parking brake	•	
FNR lever		•
Hydrostatic transmission with turtle/rabbit speeds and auto-shift	•	
LIGHTS & BEACON		
Halogen beacon	•	
Halogen work lights on cab	•	
LED work lights		•
Work light on boom		•



3 steering modes as standard on all models

	STD	OPT
PERFORMANCE		
Automatic fan inverter		•
Auxiliary hydraulic line on boom head with Fast Connect System (FCS)	•	
Boom wiring harness and electric connectors		•
Carriages with hydraulic attachment lock		•
Competitive carriages		•
Gear pump with flow sharing	•	
Inching function combined with brake pedal (for easy low speed approach without changing engine rpm)	•	
MISCELLANEOUS		
Aggravating Movements Arrester (EN15000)	•	
Box-welded frame with shielded bottom plate to protect vital parts	•	
Custom color		•
Electronic Battery Disconnection (EBD)	•	
Lockable fuel and AdBlue caps		•
Machine IQ (Telematic)	•	
Man platform predisposition		•
Pallet forks (various types), T models	•	
Pallet forks (various types), TL models		•
Protective zinc coat		•
Quicktach carriage with manual attachment lock	•	
Remote control for distance boom operation		•
Safety pack (road lights, mirrors, front tow hitch, boom stop, rear/front/roof wipers with wahsers, back-up alarm, etc)	•	
Tilting steering column	•	
Tool box		•
Tow hitches (various types)		•



Hydrostatic transmission with dynamic mode for more agility comes as standard for all models.


STANDARD EQUIPMENT

Our machines leave the factory ready for tough jobs from Day 1. A range of standard features covers everything from productivity to comfort, raising the bar for modern construction equipment.



5-inch LCD display with navigation jog shuttle





Air suspended seat function and microphone

Bluetooth radio with DAB Hand throttle and flex drive



with headrest

LED work lights

Rear camera





Sun visor

Tool box



All-in-one joystick



Large front storage



Automatic parking brake

Protective bottom

steel plate



Auxiliary hydraulic line on boom head with FCS*



Side storage (bottle size)

*FCS – Fast Connect System

OPTIONAL EQUIPMENT

Sometimes, we all want to add a specific functionality or a personal touch to the machine. Choose from a list of comprehensive options and customize your telehandler to your heart's content!



Tilting and telescopic steering column

MULTI-TOOL CARRIER

THE ABILITY TO DO MORE

Bobcat Telehandlers are designed to excel in a variety of applications in handling, lifting and people elevation. With Bobcat attachments, you can make the most of this versatility with optimal efficiency.

- ATTACHMENTS
 Floating forks
 Rigid pallet forks FEM III
 Side-shift carriages
 Digging buckets
 Crane jibs
 Extension jibs
 Concrete baskets
 Man platforms







Large pallet forks




Extension jib







Lift eye on boom head (model depending)

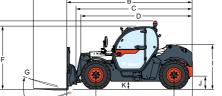


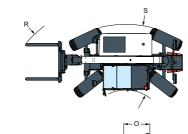
COMPACT

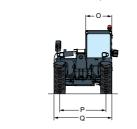
SPECIFICATIONS						
	TL26.60 TL30.60		TL30.70			
CONFIGURATION						
Compact stabilizers	-	-	-			
Frame leveling	-	-	-			
Boom positioning system (built-in side-shift system)	-	-	-			
PERFORMANCE						
Maximum lift height with standard tires (on stabilizers when equipped)	5 800 mm	5 800 mm	6 675 mm			
Maximum lift capacity	2 600 kg	3 000 kg	3 000 kg			
Maximum forward reach with standard tires	3 100 mm	3 100 mm	4 020 mm			
Crowding force	4 600 daN	4 600 daN	4 600 daN			
Frame tilt angle	-	-				
BPS Lateral amplitude	-	-				
DRIVE SYSTEM						
BOBCAT D34 – 75 HP / 360 Nm – Stage V with DPF (no AdBlue)	•	•	•			
BOBCAT D34 – 100 HP / 460 Nm – Stage V with DPF (AdBlue)	•	•	•			
Standard tires	405/70-20''	405/70-20''	405/70-20''			
Max Travel Speed – 100 HP engine (km/h)	30 / 40 (option+ 24")	30 / 40 (option+ 24")	30 / 40 (option+ 24")			
Max Travel Speed – 75 HP engine (km/h)	30	30	30			
MISCELLANEOUS						
Transmission	Hydrostatic motor with turtle/rabbit speeds and auto-shift 4-wheel drive. 3 steering modes with semi-automatic wheel alignment: 2 wheels, 4 wheels, crab.					
Hydraulics	Gear pump with LS valve Pump capacity: 100 l/min (80 l/min with 74 HP engine) - Working pressure: 250 bar Main valve: electro-proportional controls with flow sharing and flow compensators technology, auxiliary neutral position with flow blocked					

				,	
Braking				immersed discs and automatic parking brake operation pedal (slow drive speed without changing engine RPM	
					A
DIMENSIONS				-	
	unit	TL26.60	TL30.60	TL30.70	
B Overall length to forks face	mm	4 507	4 507	5 035	
D Overall length to front tires	mm	4 035	4 035	4 185	Ė F
I hangth from front culo to forke food		1 000	1 0 2 0	1 400	G C C C C C C C C C C C C C C C C C C C

L Length from front axle to forks face mm 1 020 1 020 1 400 2 820 2 820 M Wheelbase mm 2 820 N Length from rear axle to machine rear mm 667 667 818 F Overall height std cab (Low cab / High cab) 2 140 / 2 290 2 140 / 2 290 2 140 / 2 290 mm G Carriage rotation angle deg 136 136 136 J Ground clearance mm 264 264 264 Q Width over standard tires mm 2 100 2 100 2 100 Overall width with stabilizers fully deployed _ _ mm _ P Track width (front & rear) 1 666 1 666 1 666 mm **R** External turning radius at fork tines mm 4 713 4 713 5 035 S External turning radius at tires 3 717 3 717 3 7 1 7 mm 0 Outside width of cab 930 930 930 mm Weight (unladen – 100 HP engine & STD tires) kg 5 260 5 564 4 840

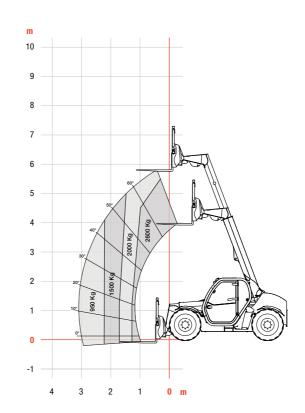




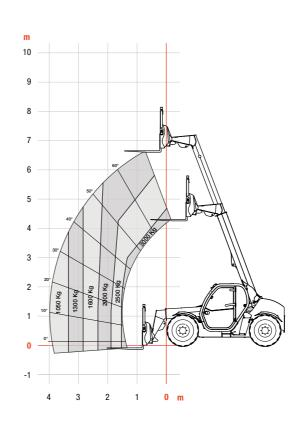


Certain specification(s) are based on engineering calculations and are not actual measurements. Specification(s) are provided for comparison purposes only and are subject to change without notice. Specification(s) for your individual Bobcat equipment will vary based on normal variations in design, manufacturing, operating conditions, and other factors. Pictures of Bobcat units may show other than standard equipment.

TL26.60

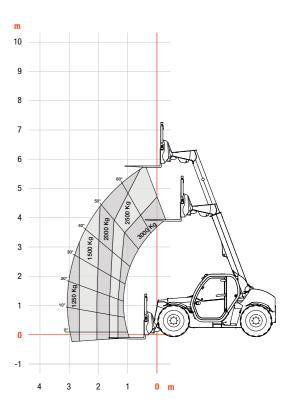


TL30.70





TL30.60

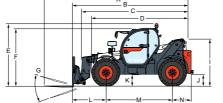


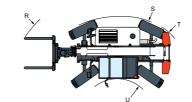


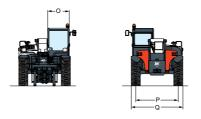
MIDDLE RANGE

	TL35.70	T35.105	T35.105L	T36.120SL		
CONFIGURATION						
Compact stabilizers	-	_	-	•		
rame leveling	-	-	•	•		
Boom positioning system (built-in side-shift system)	-	-	-	-		
PERFORMANCE						
Aaximum lift height with standard tires on stabilizers when equipped)	6 889 mm	10 290 mm	10 290 mm	11 852 mm		
faximum lift capacity	3 500 kg	3 500 kg	3 500 kg	3 600 kg		
faximum forward reach with standard tires	4 002 mm	6 886 mm	6 886 mm	8 193 mm		
Crowding force	6 200 daN	7 800 daN	7 800 daN	7 800 daN		
rame tilt angle	-	-	+/-6°	+/-6°		
BPS Lateral amplitude	-	-	-	-		
DRIVE SYSTEM						
30BCAT D34 – 75 HP / 360 Nm – Stage V with DPF (no AdBlue)	-	•	•	•		
30BCAT D34 – 100 HP / 460 Nm – Stage V with DPF (AdBlue)	•	•	•	•		
itandard tires	405/70-20''	405/70-20''	405/70-20''	405/70-20''		
/lax Travel Speed – 100 HP engine (km/h)	30 / 40 (option+ 24")	25 (20") / 30 (24")	25 (20") / 30 (24")	25 (20") / 30 (24")		
/lax Travel Speed – 75 HP engine (km/h)	30	20 (20") / 25 (24")	20 (20") / 25 (24")	20 (20") / 25 (24")		
/ISCELLANEOUS						
ransmission	Hydrostatic motor with turtle/rabbit speeds and auto-shift 4-wheel drive. 3 steering modes with semi-automatic wheel alignment: 2 wheels, 4 wheels, crab.					
lydraulics	Gear pump with LS valve Pump capacity: 100 I/min (80 I/min with 74 HP engine) Working pressure: 250 bar Main valve: electro-proportional controls with flow sharing and flow compensators technology, auxiliary neutral position with flow released					
Braking	Hydraulic passive brake system with oil immersed discs and automatic parking brake operation. Inching function combined with brake pedal (slow drive speed without changing engine RPM).					

DIMENSIONS					
	unit	TL35.70	T35.105	T35.105L	T36.120SL
B Overall length to forks face	mm	4 869	5 071	5 071	5 442
D Overall length to front tires	mm	4 058	4 192	4 192	4 660
L Length from front axle to forks face	mm	1 356	1 422	1 422	1 793
M Wheelbase	mm	2 870	2 850	2 850	2 850
N Length from rear axle to machine rear	mm	643	799	799	799
F Overall height std cab	mm	2 373	2 430	2 430	2 430
G Carriage rotation angle	deg	135	143	143	143
J Ground clearance	mm	346	415	415	415
Q Width over standard tires	mm	2 300	2 264	2 264	2 264
Overall width with stabilizers fully deployed	mm	-	-	-	2 479
P Track width (front & rear)	mm	1 895	1 862	1 862	1 862
R External turning radius at fork tines	mm	4 925	5 025	5 025	5 341
S External turning radius at tires	mm	3 714	3 765	3 765	3 765
0 Outside width of cab	mm	1 013	930	930	930
Weight (unladen – 100HP engine & STD tires)	kg	7 075	7 110	7 110	8 080

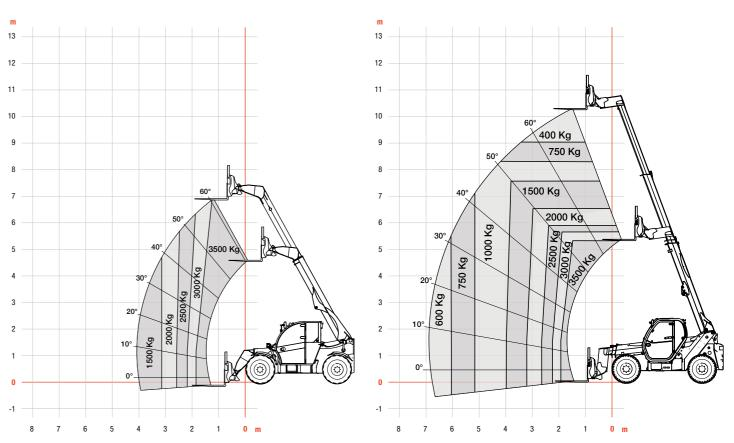




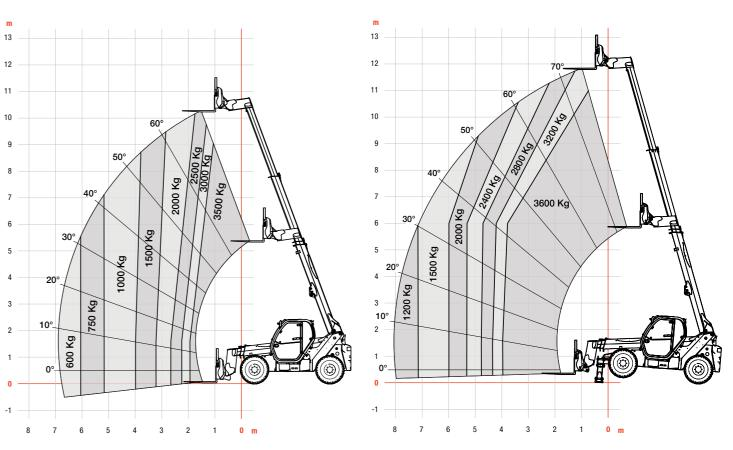


Certain specification(s) are based on engineering calculations and are not actual measurements. Specification(s) are provided for comparison purposes only and are subject to change without notice. Specification(s) for your individual Bobcat equipment will vary based on normal variations in design, manufacturing, operating conditions, and other factors. Pictures of Bobcat units may show other than standard equipment.





T35.105L



LOAD CHARTS

T35.105

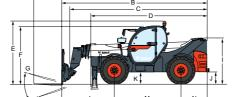
T36.120SL

HIGH LIFT HEIGHT

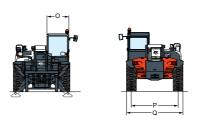
	T35.130S	T35.130SLP	T35.140S	T41.140SLP	T40.180SLP	
CONFIGURATION						
Compact stabilizers	•	•	•	•	•	
Frame leveling	-	•	_	•	•	
Boom positioning system (built-in side-shift system)	-	•	-	•	•	
PERFORMANCE						
Maximum lift height with standard tires (on stabilizers when equipped)	12 540 mm	12 540 mm	13 650 mm	13 650 mm	17 466 mm	
Maximum lift capacity	3 500 kg	3 500 kg	3 500 kg	4 100 kg	4 000 kg	
Maximum forward reach with standard tires	8 770 mm	8 770 mm	9 800 mm	9 800 mm	12 130 mm	
Crowding force	12 300 daN	12 300 daN	12 300 daN	12 300 daN	12 300 daN	
Frame tilt angle	-	+/-4°	-	+/-4°	+/-4°	
BPS Lateral amplitude	-	+/-450 mm	-	+/- 525 mm	+/- 675 mm	
DRIVE SYSTEM						
BOBCAT D34 – 75 HP / 360 Nm – Stage V with DPF (no AdBlue)	•	•	•	•	•	
BOBCAT D34 – 100 HP / 460 Nm – Stage V with DPF (AdBlue)	•	•	•	•	•	
Standard tires	405/70-20''	405/70-20''	400/80-24"	400/80-24"	400/80-24"	
Max Travel Speed – 100 HP engine (km/h)	25 (20") / 30 (24")	25 (20") / 30 (24")	30	30	30	
Max Travel Speed – 75 HP engine (km/h)	20 (20") / 25 (24")	20 (20") / 25 (24")	25	25	25	
MISCELLANEOUS						
Transmission	Hydrostatic motor with turtle/rabbit speeds and auto-shift 4-wheel drive. 3 steering modes with semi-automatic wheel alignment: 2 wheels, 4 wheels, crab.					
Hydraulics	Gear pump with LS valve Pump capacity: 100 I/min (80 I/min with 74 HP engine) - Working pressure: 250 bar Main valve: electro-proportional controls with flow sharing and flow compensators technology, auxiliary neutral position with flow released					
Braking	Hydraulic passive brake system with oil immersed discs and automatic parking brake operation. Inching function combined with brake pedal (slow drive speed without changing engine RPM).					

Inching function combined with brake pedal (slow drive speed without changing engine RPM).

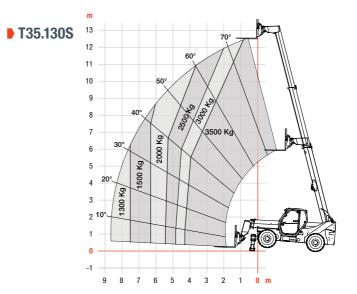
DIMENSIONS							
	unit	T35.130S	T35.130SLP	T35.140S	T41.140SLP	T40.180SLP	
B Overall length to forks face	mm	5 876	5 876	6 108	6 108	6 220	
D Overall length to front tires	mm	4 950	4 950	4 950	4 950	4 950	
L Length from front axle to forks face	mm	1 919	1 919	2 151	2 151	2 263	
M Wheelbase	mm	2 850	2 850	2 850	2 850	2 850	
${\bf N}$ Length from rear axle to machine rear	mm	1 107	1 107	1 107	1 107	1 107	
F Overall height std cab	mm	2 435	2 435	2 520	2 520	2 520	
G Carriage rotation angle	deg	124	124	124	124	124	
J Ground clearance	mm	422	422	509	509	509	
Q Width over standard tires	mm	2 418	2 418	2 418	2 418	2 418	
Overall width with stabilizers fully deployed	mm	2 619	2 619	2 619	2 619	2 619	
P Track width (front & rear)	mm	1 992	1 992	1 992	1 992	1 992	
R External turning radius at fork tines	mm	5 696	5 696	5 640	5 745	5 840	
S External turning radius at tires	mm	4 150	4 150	4 150	4 150	4 150	
0 Outside width of cab	mm	930	930	930	930	930	
Weight (unladen – 100HP engine & STD tires)	kg	8 595	8 705	9 070	9 770	10 390	



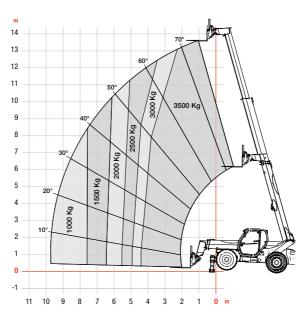





Certain specification(s) are based on engineering calculations and are not actual measurements. Specification(s) are provided for comparison purposes only and are subject to change without notice. Specification(s) for your individual Bobcat equipment will vary based on normal variations in design, manufacturing, operating conditions, and other factors. Pictures of Bobcat units may show other than standard equipment.



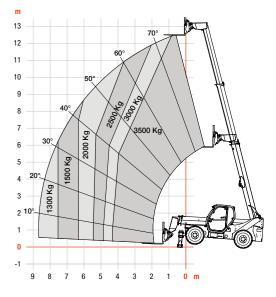
T35.140S



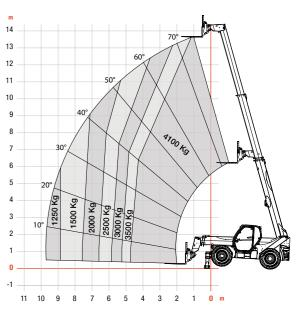


22

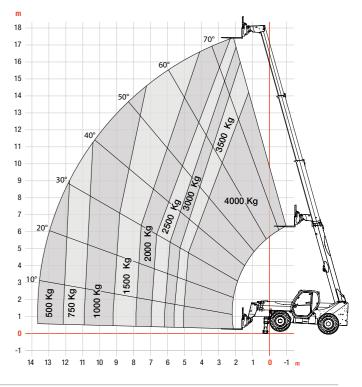
T35.130SLP



▶ T41.140SLP



▶ T40.180SLP



FINANCING OPTIONS

24, 36, OR 48 MONTH FINANCING*

Take advantage of 24, 36 or 48 month financing programs starting from **0% interest** and improve your cashflow. Ask your dealer for the financing offers available.

100 MACHINES / 150 ATTACHMENT FAMILIES / 1 TOUGH ANIMAL



SKID STEER LOADERS



COMPACT TRACK LOADERS



COMPACT WHEEL LOADERS



SMALL ARTICULATED LOADERS



TELEHANDLERS



ROTARY TELESCOPIC HANDLERS



LIGHT COMPACTION EQUIPMENT



MINI TRACK Loader



COMPACT EXCAVATORS



ATTACHMENTS



DOOSAN

www.bobcat.com



*Financing options may vary by country and dealer. Always ask your dealer about currently available financing options. Terms and conditions may apply.





GET A QUOTE

Simply click **the button** or scan **the QR code** below to access our quote request form.

We will contact you as soon as possible. Thank you!



REQUEST QUOTE

>